Bar Magnets

... Only from Eriez.

CO FAILS MANNETICS

Permanent Non-Electric

Powerful, compact and economical magnetic unit is ideal for many separation and automation functions.

Available in a variety of sizes, Eriez Bar Magnets can be used in a wide range of applications.

Two standard style bar magnets are available for your automation, separation and holding requirements.

Eriez Engineering Staff is available to assist in designing a magnet to meet your exact specifications.

Reliable and economical, Eriez bar magnets are the answer to many magnetic application needs.

FEATURES

- Reliable permanent magnetic power
- Easy installation
- Many applications
- Wide range of lengths
- Custom options available





Bantam Magnet

SEPARATION

For removal of ferrous contamination present in small amounts in shallow flows of powder, granules, fibers, liquids.

Mount over or under material flow - studs provide simple and easy installation.

High magnetic separation efficiency in removal of fine iron and small tramp iron from shallow flows of slow moving, non-sticky materials.

High gradient, concentrated, effective magnetic field within 1/2" (13 mm) of magnet face. Special units available for applications at temperatures over 200°F (93°C).

Magna-Bar

The Eriez ERIUM[™] powered MAGNA-BAR packs more magnetic strength in its tiny construction than any available magnet of comparable size and type. Erium 25 (the Ceramic V barium ferric oxide magnetic material specifically designed and energized by Eriez for use in this assembly) is bonded to steel pole plates with an epoxy resin. Installation is quick and simple. Removable, equally spaced angle mounting brackets are furnished for ease of installation and to permit adjusting of the mounted magnets.

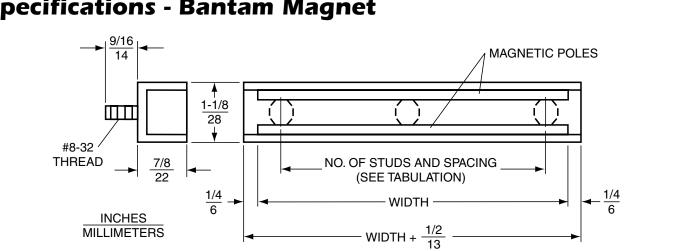
MAGNA-BARS are ideal for use as a powerful yet compact holding magnet ...as a magnetic fanner for fanning small, light gauge stampings...to hold and control parts in magnetic handling and conveying operations, and as a holding magnet in rack and other overhead conveying systems.

AUTOMATION

An ideal compact unit for use as a holding magnet or retaining and controlling magnet in automation processes.

Complete enclosure of magnetic element prevents loss of magnetic strength from contact with surrounding equipment as would occur with use of unprotected magnetic castings.

For magnetic separation, MAGNA-BARS, mounted above or beneath material, perform well for removal of fine iron and small tramp iron from shallow flows of slow-moving, non-sticky powders, granules, fibers, liquids, etc.

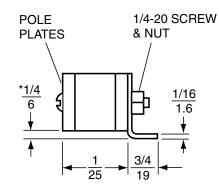


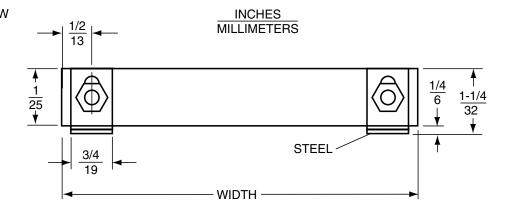
| | | | | NUMB | ER OF | | | | | NUMB | ER OF | |
|----------|-----|-------------|------|---------|-------|------|-------|-------|---------|-----------|--------|--|
| STANDARD | | APPROXIMATE | | STUDS | S AND | STAN | IDARD | APPR | DXIMATE | STUDS AND | | |
| WIDTHS | | NET WEIGHT | | SPACING | | WI | DTHS | NET \ | NEIGHT | SPACING | | |
| in | mm | lb | kg | in | in mm | | mm | lb | kg | in | mm | |
| 4 | 102 | 0.72 | 0.33 | 2@3-1/2 | 2@89 | 40 | 1016 | 7.20 | 3.27 | 7@6-12 | 7@165 | |
| 6 | 152 | 1.08 | 0.50 | 2@5 | 2@127 | 42 | 1067 | 7.56 | 3.43 | 7@6-7/8 | 7@175 | |
| 8 | 203 | 1.44 | 0.65 | 2@7 | 2@177 | 44 | 1118 | 7.92 | 3.59 | 7@7-1/8 | 7@181 | |
| 10 | 254 | 1.80 | 0.82 | 2@9 | 2@229 | 46 | 1168 | 8.28 | 3.76 | 9@5-5/8 | 9@143 | |
| 12 | 305 | 2.16 | 0.98 | 3@5-1/2 | 3@140 | 48 | 1219 | 8.64 | 3.92 | 9@5-7/8 | 9@149 | |
| 14 | 356 | 2.52 | 1.14 | 3@6-1/2 | 3@165 | 50 | 1270 | 9.00 | 4.08 | 9@6-1/8 | 9@156 | |
| 16 | 406 | 2.88 | 1.31 | 3@7-1/2 | 3@191 | 52 | 1321 | 9.36 | 4.25 | 9@6-3/8 | 9@162 | |
| 18 | 457 | 3.24 | 1.47 | 4@5-1/2 | 4@140 | 54 | 1372 | 9.72 | 4.41 | 9@6-5/8 | 9@168 | |
| 20 | 508 | 3.60 | 1.63 | 4@6-1/2 | 4@165 | 56 | 1422 | 10.08 | 4.57 | 10@6-1/8 | 10@156 | |
| 22 | 559 | 3.96 | 1.80 | 4@7 | 4@177 | 58 | 1473 | 10.44 | 4.74 | 10@6-3/8 | 10@162 | |
| 24 | 610 | 4.32 | 1.96 | 5@5-3/4 | 5@146 | 60 | 1524 | 10.80 | 4.90 | 10@6-1/2 | 10@165 | |
| 26 | 660 | 4.68 | 2.12 | 5@6-1/4 | 5@159 | 62 | 1575 | 11.16 | 5.06 | 11@6-1/8 | 11@156 | |
| 28 | 711 | 5.04 | 2.29 | 5@6-3/4 | 5@171 | 64 | 1626 | 11.52 | 5.23 | 11@6-5/16 | 11@160 | |
| 30 | 762 | 5.40 | 2.45 | 6@5-7/8 | 6@149 | 66 | 1676 | 11.88 | 5.39 | 11@6-1/2 | 11@165 | |
| 32 | 812 | 5.76 | 2.61 | 6@6-1/4 | 6@159 | 68 | 1727 | 12.24 | 5.60 | 12@6-1/16 | 11@154 | |
| 34 | 864 | 6.12 | 2.78 | 6@6-1/2 | 6@165 | 70 | 1778 | 12.60 | 5.72 | 12@6-1/4 | 12@159 | |
| 36 | 914 | 6.48 | 2.94 | 6@7 | 6@178 | 72 | 1829 | 12.96 | 5.90 | 12@6-1/2 | 12@165 | |
| 38 | 965 | 6.84 | 3.10 | 6@7-3/8 | 6@187 | | | | | | | |
| | | | | | | | | | | | | |

Specifications - Bantam Magnet

FRIE

Specifications - Magna-Bar





| WIDTHS | | NET WEIGHT | | NUMBER OF | WIDTHS | | NET WEIGHT | | NUMBER OF | | | | | ET GHT | NUMBER OF | |
|--------|-----|---------------|------|--------------|--------|----|---------------|------|--------------|----------|--|----|------|-----------|--------------|----------|
| in | mm | lb | kg | BRACKETS | - | in | mm | lb | kg | BRACKETS | | in | mm | lb | kg | BRACKETS |
| 4 | 102 | 0.8 | 0.36 | 2 | - | 28 | 711 | 5.8 | 2.63 | 4 | | 52 | 1320 | 10.8 | 4.90 | 5 |
| 6 | 152 | 1.3 | 0.59 | 2 | | 30 | 762 | 6.2 | 2.81 | 4 | | 54 | 1371 | 11.2 | 5.08 | 5 |
| 8 | 203 | 1.7 | 0.77 | 2 | | 32 | 812 | 6.7 | 3.04 | 4 | | 56 | 1422 | 11.6 | 5.26 | 5 |
| 10 | 254 | 2.1 | 0.95 | 2 | | 34 | 864 | 7.1 | 3.22 | 4 | | 58 | 1473 | 12.1 | 5.49 | 6 |
| 12 | 305 | 2.5 | 1.13 | 2 | | 36 | 914 | 7.5 | 3.40 | 4 | | 60 | 1524 | 12.5 | 5.67 | 6 |
| 14 | 356 | 2.9 | 1.32 | 3 | | 38 | 965 | 7.9 | 3.58 | 5 | | 62 | 1575 | 12.9 | 5.85 | 6 |
| 16 | 406 | 3.3 | 1.50 | 3 | | 40 | 1020 | 8.3 | 3.77 | 5 | | 64 | 1625 | 13.3 | 6.03 | 6 |
| 18 | 457 | 3.7 | 1.68 | 3 | | 42 | 1070 | 8.7 | 3.95 | 5 | | 66 | 1675 | 13.7 | 6.21 | 6 |
| 20 | 508 | 4.2 | 1.91 | 3 | | 44 | 1120 | 9.2 | 4.17 | 5 | | 68 | 1727 | 14.1 | 6.40 | 6 |
| 22 | 559 | 4.6 | 2.09 | 3 | | 46 | 1170 | 9.6 | 4.35 | 5 | | 70 | 1778 | 14.6 | 6.60 | 6 |
| 24 | 610 | 5.0 | 2.27 | 3 | | 48 | 1220 | 10.0 | 4.54 | 5 | | 72 | 1829 | 15.0 | 6.80 | 6 |
| 26 | 660 | 5.4 | 2.45 | 4 | | 50 | 1270 | 10.4 | 4.72 | 5 | | | | | | |

Dimensions and specifications are subject to change without notice.

Eriez and Eriez Magnetics are registered trademarks of Eriez Manufacturing Co, Erie, PA

©2011 ERIEZ MAGNETICS

ALL RIGHTS RESERVED



World Authority in Advanced Technology for Magnetic, Vibratory and Inspection Applications Headquarters: 2200 Asbury Road, Erie, PA 16506-1440 U.S.A.

Telephone: 814/835-6000 • 800/345-4946 • Fax: 814/838-4960 • International Fax: 814/833-3348

Web Site: http://www.eriez.com e-mail: eriez@eriez.com

Manufacturing Facilities: AUSTRALIA • BRAZIL • CANADA • CHINA • INDIA • JAPAN • MEXICO • SOUTH AFRICA • UNITED KINGDOM • UNITED STATES