

Suspended Magnets

REMOVE TRAMP METALS FROM CONVEYED MATERIAL









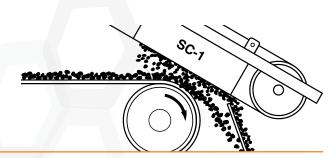


Contents

Introduction

Introduction to Suspended Magnets

pages.... 4-5



Suspended Permanent Magnets

Model CP Series Model TP Series

pages.... 6-9



Suspended Electromagnets

SE Series 7000

pages.... 10-12



Specialty Electromagnets

SE Series 2400

Model SER

Hollow Conductor SE

pages.... 13-15



Air Cooled Electromagnets

SE Series 700 Hazardous Location pages.... 16-18

SE Series 800



Accessories

Magnet Load Monitor DC Power Supplies

page.... 19



FACTORS, INSTALLATION

Suspended magnets are used to remove damaging tramp metals (ferrous/iron) from conveyed materials. These magnets improve product purity and protect downstream crushers, mills, pulverizers and grinders, and remove sharp metal that can damage or tear expensive conveyor belts.

PERMANENT AND ELECTRO MAGNETS

Permanent and electromagnetic suspended magnets are used in a wide range of applications.

Permanent Magnets

Suspended Permanent Magnets use ceramic magnetic material arranged in a very specific pattern to create a powerful magnetic field. Each model is designed for the application based on conveyor width and speed, material burden depth, as well as the density or frequency of tramp iron present in the process. The magnets are permanently charged so they require no external power source. Typical applications involve light industrial applications like wood, tire chips or light aggregate recycling.

Electromagnets

For larger industrial separation applications, an electromagnetic separator may be required. The popular round-core electromagnet uses round aluminum or copper wire in an oil-filled assembly to generate a powerful electromagnetic field. Eriez uses advanced multidimensional finite element analysis to model each magnetic circuit ensuring optimum performance.

These electromagnets efficiently remove ferrous metals in heavy industrial applications like coal, limestone, sand and other aggregates.

Eriez offers a variety of electromagnetic configurations including oil and air-cooled; round and rectangular core; explosion proof; even cryogenic superconducting magnets capable of producing the world's strongest magnetic force for separation applications.

MANUAL OR SELF-CLEANING

Manual-Cleaning (MC) Models

MC models are cleaned of accumulated tramp iron by turning off magnet power periodically. MC models are recommended when occasional pieces or small amounts of iron may contaminate material flow.

Self-Cleaning (SC) Models

SC models have a short belt conveyor built around the magnet for automatic removal of tramp iron from the magnet face. This system features a rubber conveyor belt, bearings, rugged continuous channel frame, adjustable take-ups and shaft-mounted reducer with V-belt coupling to a TEFC motor.



Suspended Permanent Magnet - Self-Cleaning



Suspended Electromagnet - Self-Cleaning

INSTALLATION AND USE

Preferred installation of a suspended magnet is over the trajectory of material discharged from a belt conveyor. This is referred to as Position 1 installation or "in-line".

If a trajectory well away from the belt is developed, this is the best way to utilize the full potential of the separator since the material being treated is moving directly toward the magnet face. Its momentum assists the separation of iron. At slower conveyor speeds, as the trajectory of the discharge material becomes more nearly vertical, magnet position must be shifted back more nearly over the head pulley. At slow belt speeds a stainless steel head pulley may be required.

Installation with the separator over the moving bed of material before the discharge point of the conveyor is referred to as Position 2 mounting or "cross belt".

Position 2 mounting is not recommended where belt speeds are excessive.



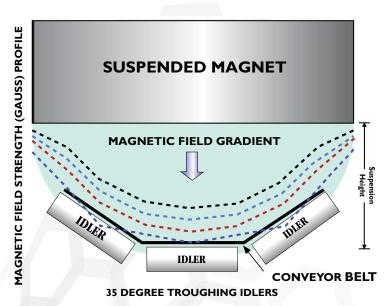
FACTORS INFLUENCING TRAMP METAL COLLECTION

Belt Speed: As the belt speed increases, it becomes more difficult to remove ferrous components. Larger, stronger magnets may be required for faster belt speeds.

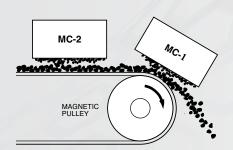
Burden Depth: As the burden depth on the conveyor belt increases, an increase in the magnetic field strength is needed to pull the tramp iron up through the deeper burden.

Ferrous Contaminant Size: Small pieces of tramp metal (i.e. I/2" hex nut, 1" cube, etc.) may be extremely difficult to remove especially when they are covered by a heavy overburden of material, compared to large items like shovel teeth, rail spikes or rebar.

Ferrous Contaminant Shape: Steel plate has a high surface area relative to its weight vs. a sphere which has the lowest surface area relative to its weight. Therefore, flat plates and rod shaped tramp metal are easier to remove than spherical or cube shaped tramp metal.

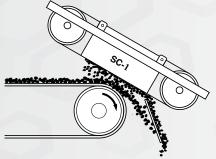


Typical magnetic field configuration of an electromagnet suspended over a conveyor belt. The magnetic field extends outward from the center of the magnet. The magnetic field is strongest at the center and diminishes towards the edges.



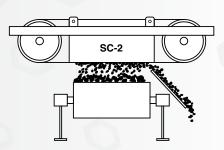
Positions 1 and 2 (Manual-Cleaning/MC-1 and MC-2)

This style unit consists of the magnet only. With manual-cleaning magnets, it is necessary to periodically remove the accumulated tramp iron either by hand picking or the optional mechanical stripper.



Position 1 (Self-Cleaning/SC-1)

This unit consists of a short belt conveyor built around a magnet to provide selfcleaning. This unit is designed to be mounted in Position 1, as illustrated, at the head end of a conveyor either over the trajectory of the discharged material or over the head pulley. It provides automatic removal of tramp iron in the direction of the main conveyor travel.



Position 2 (Self-Cleaning/SC-2)

This style unit consists of Position 1 Self-Cleaning unit except the self-cleaning belt travels across the magnet face at right angles to the main conveyor, providing automatic tramp iron discharge perpendicular to the direction of the moving material burden. It is designed for mounting in Position 2, as illustrated, over a conveyor belt, picking table, vibrating screen etc.



Model CP & TP Series



SUSPENDED PERMANENT MAGNETS

FEATURES

- Low operating cost
- · Powerful, permanent magnet requires no power
- · Recommended suspension heights of 12" (250 mm) or less
- Uninterrupted magnetic protection
- Simple installation
- 230V/480V input for drive
- · Hydraulic drive options available for portable systems



Suspended Magnetic Separators are designed for applications where ferrous contaminants are to be removed from bulk products - either on a moving conveyor belt or chute.

This series utilizes a permanent magnet circuit to provide a continuous and uniform magnetic field across the feed belt to optimize separation efficiency of damaging tramp iron. The self-cleaning feature supplied with the unit provides for automatic removal of accumulated tramp metal.

Model	Magnet	Suspension (Maximum)	Applications
СР	Center pole	10"	MRF plants, mobile crushers, screeners, picking belts, quarries, concrete rebar
TP	Twin-pole	12"	Waste wood, mobile shredders, picking belts, tire recycling



SELF-CLEANING

- Heavy-duty vulcanized belt and pulley setup discharges iron parts from the magnet
- · Available in a range of sizes to meet installation requirements
- · All models available with electric or hydraulic drive




MANUAL-CLEANING

- · Ideal where quantity of tramp iron present is low
- · Magnet stripper plate can be included to facilitate cleaning
- · Lightweight and small in size for confined installations

CP 20 Series

SUSPENDED PERMANENT MAGNETS

CP magnets are ideal for general tramp iron removal from a range of materials. CP magnets use a basic single pole design for cost effective but reliable performance.



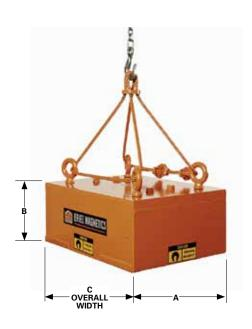
SELF-CLEANING

		Dimen	sions (in i	nches)		Weight		
Item	Α	В	С	D	Е	lbs	Kg	Part No.
CP 20/80 (Electric)	48	16	85	33	21	1,984	900	468337E (Electric)
CP 20/80 (Hydraulic)	54	16	85	33	21			476836 (Hydraulic)
CP20/100 (Electric)	48	16	85	41	21	2,315	1,050	468690 (Electric)
CP 20/100 (Hydraulic)	54	16	85	41	21			474666 (Hydraulic)
CP 20/120 (Electric)	48	16	95	50	21	2,646	1,200	468691 (Electric)
CP 20/120 (Hydraulic)	54	54 16		50 21				476839 (Hydraulic)
Jaw Turnbuckles			3/4x12		8 Each	3.6 Each	239037	

MANUAL-CLEANING

	Dime	ensions (in inc	ches)	We		
Item	А	В	С	lbs	Kg	Part No.
CP 20/80	33	10	21	1,100	500	476837
CP20/100	41	10	21	1,434	652	476838
CP 20/120	50	10	21	1,767	803	476840

^{*} Manual-cleaning units incorporate cable sling suspension and drawer-type strippers for ferrous removal.






TP 25 Series

SUSPENDED PERMANENT MAGNETS

TP magnets incorporate a higher strength, twin pole magnet design to offer improved separation of smaller tramp iron. A horizontal lift orientation also reduces belt wear.



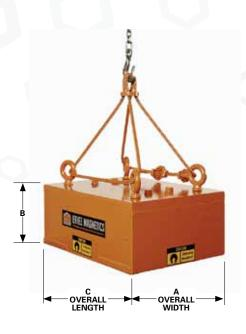
SELF-CLEANING

		Dimen	sions (in i	nches)		We	ight	
Item	Α	В	С	D	Е	lbs	Kg	Part No.
TP 25/80 (Electric)	50	20	83	33	29	3,597	1,635	476841 (Electric)
TP 25/80 (Hydraulic)	56	20	83	33	29			476842 (Hydraulic)
TP25/100 (Electric)	50	20	92	43	29	4,312	1,960	476844 (Electric)
TP 25/100 (Hydraulic)	56	20	92	43	29			476845 (Hydraulic)
TP 25/120 (Electric)	52	20	99	50	29	5,016	2,280	476847 (Electric)
TP 25/120 (Hydraulic)	54	16	95	50	21			474856 (Hydraulic)
Jaw Turnbuckles			3/4x12		8 Each	3.6 Each	239037	

MANUAL-CLEANING

	Dime	ensions (in inc	ches)	We		
Item	Α	В	С	lbs	Kg	Part No.
TP 25/80	33	14	29	2,640	1,200	476843
TP25/100	43	14	29	3,216	1,462	476846
TP 25/120	50	14	29	3,793	1,724	476848

^{*} Manual-cleaning units incorporate cable sling suspension and drawer-type strippers for ferrous removal.





SE Series 7000

SUSPENDED ELECTROMAGNETS

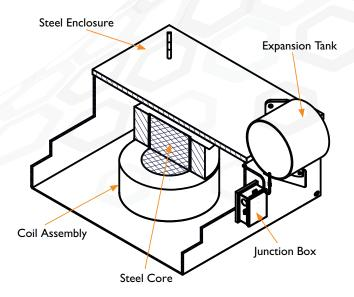
FEATURES

- Aluminum coils use Nomex insulation and fiberglass spacers for extended coil life
- Extremely tough manganese steel bottom plate to prevent cracks/leaks
- · Five-year warranty on coil assembly
- · CSA approved for above ground applications
- Adjustable oil expansion tank design for any installation angle is mounted with slotted brackets, allowing the user to rotate the tank so the moisture drain is always on the low side
- Magnets require 115VDC (or 230 VDC) from Rectifier Control (sold separately)



Eriez Suspended Electromagnets are designed to generate the necessary magnetic force to extract large ferrous objects from deep material burden depths. These magnets extract everything from front-end loader bucket teeth to sections of railroad tracks and more.

Each magnet is designed to produce a magnetic field capable of attracting tramp iron from trough conveyors based on belt width, belt speed, type of material and expected burden depth. These SEs incorporate insulated wire coils around a solid steel core, topped with a steel backbar enclosed in a steel enclosure to create a specific magnetic circuit profile.

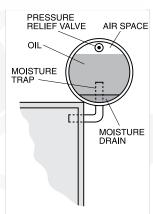


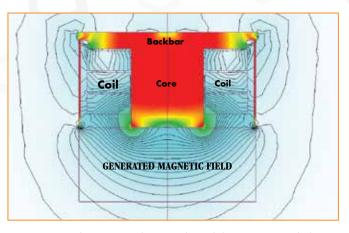


EXTERNAL OIL EXPANSION TANK

This unique feature helps prevent coil burnout on thousands of Eriez oil-cooled electromagnets.

Heat and moisture, the greatest enemies of electromagnets, are effectively controlled by the expansion tank which assures that the coils are always fully immersed in cooling oil. Competitor units provide air space within the magnet housing where damaging condensation forms when moist air seeps in through the pressure relief valve as the magnet cools. Eriez' expansion tank traps this moisture and keeps it out of the magnet.





Finite element analysis and modeling a suspended electromagnet's magnetic field.

SE Series 7000 Suspended electromagnets

STANDARD SIZES

DIAN	DANI	JOIL	LU	
	Models		Box	Watts
MC	SC-1	SC-2	Dimensions	VVatts
7130	7110	7120	24x24x13	1646
7135	7115	7125	30x30x14	2400
7230	7210	7220	30x30x17	2657
7235	7215	7225	36x36x18	3600
7330	7310	7320	36x36x20	3806
7333	7313	7323	42x42x20	4800
7335	7315	7325	42x42x21	4920
7338	7318	7328	42x42x22	5040
7432	7412	7422	48x48x22	6171
7435	7415	7425	48x48x23	6308
7530	7510	7520	48x48x25	6583
7535	7515	7525	54x54x25	7868
7630	7610	7620	54x54x27	8177
7635	7615	7625	60x60x27	9600
7730	7710	7720	60x60x29	9943
7732	7712	7722	60x60x30	10144
7735	7715	7725	66x66x31	11880
7737	7717	7727	66x66x32	12069
7830	7810A	7820A	66x66x33	12257
7835	7815A	7825A	72x72x35	14400
7930	7910A	7920A	72x72x37	14811
7935	7915A	7925A	78x78x39	17160
7938	7918A	7928A	84x84x40	19000





•	Box D	imension	s (in.)	We	ight		
Item	A	В	C	lbs	Kg	Control	Part No.
SE-7338	42	42	22	3,035	1,376	50C	136992E
SE-7535	54	54	25	5,800	2,631	10K	137000E

10-DAY ASSEMBLY

7635	60	60	27	9,020	4,091	10K	N/A
7735	66	66	31	12,420	5,633	12.5K	N/A
7835	72	72	35	16,950	7,688	15K	N/A
7935	78	78	39	23,300	10,568	20K	N/A

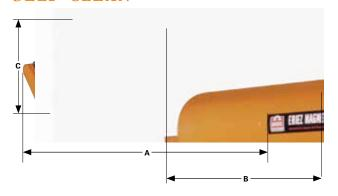
MANUAL-CLEAN



STOCK REQUIRES ASSEMBLY

	DC	Dimensions (in.)			Weight	Belt	Susp.		Part
Item	Volt.	A	В	C	lbs			Control	No.
SE-7328/ 7318	115	87-1/4	63-5/16	33-3/4	4,197	42"	13"	50C	163104
SE-7525/ 7515	115	99-1/4	78-3/8	39-1/4	7,448	54"	17"	10K	150687
SE-7625/ 7615	115	105-1/4	84-5/8	41-5/16	9,736	60"	19"	10K	150694
SE-7928/ 7918	230	133-1/4	120-5/8	58-5/8	30,085	84"	30"	20K	150753

SELF-CLEAN



SE Series 2400



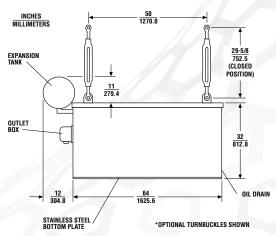
SUSPENDED ELECTROMAGNETS AND CHUTE

FEATURES

- Magnet faceplate step allows unrestricted material flow and prevents accumulated tramp iron from being forced off
- Oil expansion chamber with pressure relief valve eliminates moisture entering the coil cavity
- · Aluminum coils are 30% lighter in weight than comparable copper-coil magnets
- Requires 230V DC power source. When DC is not available, silicon diode-type solid state rectifiers can be supplied

Eriez developed the SE2400 to meet the special needs of sugar cane processors, rendering plants and others who convey large volumes of material on wide, flat belts or chutes. This electromagnetic separator has a wide magnetic field that spreads deeply and evenly across its width. Drop-off at the edges is considerably less than in standard electromagnets. Protection against damaging tramp iron can be extended right to the edge of the conveyor without the need to purchase an oversized magnet.

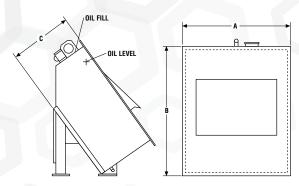
The **suspended** separator can be equipped with turnbuckle suspension gear for ease of installation and adjustment to the most efficient operating height over wide belts or flat feeders.



Magne	t Width	(Bet	uckles ween rlines)	Watts	Weight		
in	mm	in	mm		lb	kg	
60	1,524	45	1,143	9,600	12,925	5,863	
72	1,829	57	1,448	11,000	15,100	6,849	
78	1,981	63	1,600	11,750	16,200	7,348	
84	2,134	69	1,753	12,500	17,775	8,063	
96	2,438	81	2,057	13,750	20,920	9,489	
108	2,743	93	2,362	15,700	23,425	10,625	



The standard **chute** separator is equipped with support legs designed for installation in a 50° chute as shown, but can be easily modified for greater or lesser slopes as required. An access door built into the chute-work below the magnet is necessary for the periodic removal of accumulated tramp iron. The cooling oil fill and drain connections are readily accessible with the magnet in position.



Magnet Width		Flange Width (A)		Flange Length (B)		Height (C)		Watts	Weight	
in	mm	in	mm	in	mm	in	mm		lb	kg
14	356	19	483	29	737	18	457	1,315	650	295
18	457	22-1/4	565	38	965	17	432	1,750	925	420
24	610	28-1/4	718	50	1,270	26-1/2	673	3,850	2,600	1,179
30	762	34-1/4	870	50	1,270	26-1/2	673	4,300	4,600	2,086
36	914	41-1/4	1,048	56	1,422	26-3/4	679	5,300	5,000	2,268
42	1,067	47-1/2	1,206	56-1/2	1,435	26-3/4	679	6,150	5,500	2,495
60	1,524	64	1,626	68	1,727	32	813	8,650	11,635	5,277
72	1,829	76	1,930	68	1,727	32	813	10,600	13,555	6,148
78	1,981	82	2,083	68	1,727	32	813	11,250	14,600	6,622
84	2,134	88	2,235	68	1,727	32	813	12,000	15,875	7,201
96	2,438	100	2,540	68	1,727	32	813	13,000	18,895	8,571
108	2,743	112	2,845	68	1,727	32	813	14,650	21,025	9,537

FEATURES

- Conveyor widths from 84 to 150 inches
- · Manual- or Self-Cleaning Models
- Belts speed up to 1100 ft./min.

Eriez' SER series of large rectangular core suspended electromagnets are specifically engineered for 84 to 150-inch wide conveyor belts and feeders used to remove large, unwanted tramp metal objects in hard rock and coal mining applications. These magnets use similar technology found in the very successful 7000 Series.

The two most critical factors in sizing a suspended electromagnet are the width of the conveyor and the burden depth of the material being conveyed. The magnetic field must penetrate the burden depth as well as provide complete coverage across the width of the conveyor.

The SER series rectangular electromagnetic circuit provides cross-belt coverage of up to 150-inches while generating a powerful magnetic field capable of penetrating deep burdens on fast moving conveyors commonly found in today's most productive mines.





Dimensions

Magnet	Size (in.)	Conveyor Width	Suspension	Power (kW)	Weigh	Weight (lbs)		
Width	Length	(inches)	Height (inches)	Power (KVV)	Manual Clean	Self-Cleaning		
90	90	72 - 84	26	18,000	47,000	52,000		
96	90	84 - 90	28	21,000	50,300	55,600		
102	96	90 - 96	30	23,900	56,800	62,800		
108	96	96 - 102	32	25,300	60,200	66,600		
114	96	96 - 108	34	26,700	63,500	70,400		
120	96	108	36	28,100	66,800	74,200		
132	102	120	38	32,800	78,000	86,600		
150	112	120 - 150	40	41,100	118,000	131,000		

Hollow Conductor



SUSPENDED ELECTROMAGNETS

FEATURES

- Flat profile magnetic circuit provides for limited space applications
- More complete recovery of ferrous materials than conventional electromagnets in refuse/resource recovery operations

Advanced hollow conductor technology provides a dramatic increase in magnetic force over conventional air/oil-cooled magnets. These magnets run substantially cooler, allowing higher input energy, which increases magnetic strength by a factor of five in comparison to standard electromagnetic separators. The system consists of the magnet itself, heat exchanger, and power supply.

The magnet incorporates a series of liquid-cooled energizing coils which create an intense high gradient field through which the materials to be processed must pass, maximizing separation efficiency.

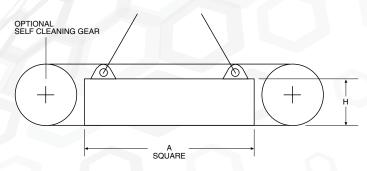
The hollow conductor suspended electromagnetic separators are constructed for maximum durability. The separator's steel case is seam-welded throughout, resulting in a dust-tight enclosure, and is available in both manual-cleaning and selfcleaning models.



These models are cost efficient and will handle the automatic. positive removal of tramp iron from large quantities of material on fast-moving conveyors.

Available options include: self-cleaning gear option, which includes heavy-duty belt, frame, bearings, shafts and oversized drive, explosion-proof motors, static-conducting belts, zero-speed switches and special belts for difficult, abrasive, or hot applications.

Dimensions



Model	A Sq	uare		1	We	ight	Power	Water		
Model	in	mm	in	mm	lbs	kg	KW	gpm	lpm	
HC-1	48	1220	12	305	3300	1500	37	7	27	
HC-2	60	1524	15	381	5500	2500	53	7	27	
HC-3	66	1676	18	457	8500	3900	57	11	42	
HC-4	78	1981	21	533	13,600	6200	68	11	42	
HC-5	84	2134	25	635	18,600	8460	69	11	42	
HC-6	90	2186	28	711	24,200	11,000	80	11	42	
HC-7	102	2591	31	787	33,600	15,200	83	11	42	
HC-8	112	2845	35	889	46,000	20,900	92	15	57	

Air Cooled Electromagnets

HAZARDOUS-DUTY SUSPENDED ELECTROMAGNETS

FEATURES

- UL-listed and CSA-approved for service in Class I, Division I, Groups C & D and Class II, Division I, Groups E, F, & G (Series 700 U)
- · Mill Mutual accepted for all grain dust locations
- MSHA certified for unrestricted use in hazardous gassy or dusty locations (Series 700 M)
- 20°C (68°F) cooler operating temperature than standard electromagnets reduces loss of magnetic strength from heat buildup, eliminates danger of igniting combustibles in the environment (Series 700)
- Special static-conducting self-cleaning belt eliminates sparking from static electricity
- Completely dry construction, no combustible or environment-contaminating coolants used inside the magnet

SERIES 700 U/M HAZARDOUS LOCATION AND SERIES 800 AIR COOLED **SEPARATORS**

To meet the high safety standards for operation in hazardous gassy or dusty locations without sacrificing performance, Eriez has developed this series of air-cooled electromagnets. The Series 700U and 700M hazardous location, and Series 800 air cooled magnets provide the traditional quality, performance, reliability and value of Eriez electromagnets with added features to increase safety, productivity and profitability.

With these electromagnets, you get automatic, positive removal of tramp iron from large quantities of material on fast-moving conveyors and unparalleled protection against fires or explosions.

OPTIONS

- Self-cleaning
- Zero-speed switch
- Dust hoods
- Surge suppression devices
- Mounting suspension gear



CIRCUIT DESIGN

These dry, non-oil filled electromagnets employ a circuit scientifically balanced to make full use of the magnet's high permeability steel members for most efficient magnetic field distribution. This circuit produces maximum force density at a selected working distance from the magnet face, ensuring optimum tramp iron separation.

Eriez air-cooled suspended electromagnet greatly reduced power consumption (up to 60 percent in some sizes) as compared to oil-cooled models. They use a smaller, less expensive rectifier to convert normal plant alternating current into the required direct current. Since they require no oil or other coolant fluids they eliminate possible leaks and the replacement of expensive fluids. The air-cooled magnets are on the average 13% lighter than oilcooled models, reducing shipping costs.

CONSTRUCTION

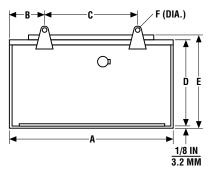
The magnets generate minimal heat and maximize heat transfer to outside convecting surfaces, eliminating the need for coolant fluid and an expansion tank. This is accomplished through the effective use of solid materials which heat transfer entirely by conduction. The steel case is seam-welded throughout, resulting in a structure that is dust-tight and explosion-proof by applicable standards of approving agencies.

The Eriez air-cooled separators are available in magnet widths from 24 to 66 inches (610 to 1676 mm) in two-inch (51 mm) or three-inch (76 mm) increments. Both the manual and selfcleaning units feature magnet end poles made of heavy steel plate and a heavy manganese steel bottom plate. A dust ignitionproof junction box is standard. Self-cleaning units also have an explosion-proof motor and static conducting belts.



Series 700 U/M

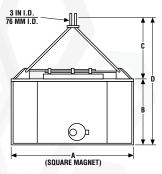
Manual-Cleaning Dimensions



Model		A	В	C	D	E	F	We	ight
735 U	in	36	9	18	21-1/2	23-1/8	5/8	lb	2485
	mm	914	229	457	546	587	16	kg	1128
74511	in	42	9	21	21-3/4	23-3/8	5/8	lb	3675
745 U	mm	1067	229	610	552	594	16	kg	1665
755 U	in	48	9-1/2	29	22	24-1/8	7/8	lb	5100
755 U	mm	1219	241	737	559	613	22	kg	2310
765 U	in	54	9-1/2	35	22	24-5/8	7/8	lb	6610
	mm	1372	241	889	559	625	22	kg	2994

Series 800

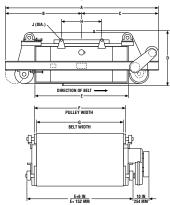
Manual-Cleaning Dimensions



Model		A B C		D	We	ight	Watts	Volts		
	in	24	14	17-1/2	31-1/2	lb	490			
D810	mm	610	356	445	800	kg	222	860	115	
	in	27	16	19-3/4	35-3/4	lb	625			
D815	mm	686	406	502	908	kg	283	960	115	
	in	30	17-1/2	21-3/4	39-1/4	Ib	945		115	
D820	mm	762	445	552	997	kg	429	1200		
	in	33	18-3/4	22-1/2	41-1/4	lb	1215			
D825	mm	838	476	572	1048	kg	551	1450	115	
	in	36	20-1/4	24-1/2	44-1/4	lb	1475			
D830	mm	914	514	662	1036	kg	669	1680	115	
Door	in	38	21-1/4	26	47-1/2	lb	1875	4000	445	
D832	mm	965	540	660	1200	kg	850	1900	115	
Door	in	40	22	27-1/2	49-3/4	lb	2225	2150	115	
D835	mm	1016	559	699	1258	kg	1009	2150	115	
דפסח	in	42	22-3/4	29	51-1/4	lb	2585	2450	115	
D837	mm	1067	578	737	1315	kg	1173	2450	115	
D843	in	44	23-3/4	31	55-1/4	lb	3190	2800	115	
D043	mm	1118	603	800	1403	kg	1447	2000	110	
D845	in	46	24-3/4	33	57-3/4	lb	3595	3000	115	
D043	mm	1168	629	838	1467	kg	1631	3000	110	
D850	in	48	25-3/4	34	59-3/4	lb	4175	3370	230	
	mm	1219	654	864	1518	kg	1894	3370		
D855	in	51	27	36	63	lb	5065	3630	230	
	mm	1295	686	914	1600	kg	2297	0000	200	
D860	in	54	28-1/2	38-1/2	67	lb	5915	4040	230	
	mm	1372	724	978	1702	kg	2683			
D865	in	56	29-1/4	40	69-1/4	lb	6480	4300	230	
	mm	1422	743	1016	1760	kg	2939			
D870	in	60	31-1/4	43	74-1/4	lb	7640	4550	230	
	mm	1524	794	1092	1886	kg	3465	.500		
D875	in	63	32-1/4	45	77-1/4	lb	9335	5355	230	
D0/0	mm	1600	819	1173	1962	kg	4234	3333	230	
Door	in	66	33-3/4	47	80-3/4	lb	11625	6000	220	
D880	mm	1676	857	1194	2051	kg	5273	6000	230	

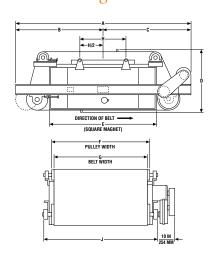
Series 700 U/M

Self-Cleaning Dimensions



Model		A	В	C	D	E	F	G	Н	1	Motor		Weight	
	in	80	37	43	31	36	32	30	18	5/8	hp	2	lb	3190
735 U-SC	mm	2032	940	1092	787	914	813	762	457	16	kw	1.54	kg	1445
745 11 00	in	87	40	47	32	42	38	36	24	5/8	hp	3	lb	4420
745 U-SC	mm	2210	1016	1194	813	1067	965	914	610	16	kw	2.31	kg	2002
755 11 00	in	93	43	50	32-1/4	48	44	42	29	7/8	hp	5	lb	6000
755 U-SC	mm	2362	1092	1270	819	1219	1118	1067	737	22	kw	3.85	kg	2718
765 U-SC	in	99	46	53	32-1/4	54	51	48	35	7/8	hp	5	lb	7680
	mm	2515	1168	1346	819	1372	1295	1219	889	22	kw	3.85	kg	3479

Series 800 **Self-Cleaning Dimensions**



Model		A	В	C	D	E	F	G	Н	- 1	Mo	otor	W	eight	Watts	Volts
D040	in	80	36	44	21-1/2	24	20	18	18	30	hp	3/4	lb	790	200	445
D810	mm	2032	914	1118	546	610	508	457	457	762	kw	.56	kg	358	860	115
D815	in	83	37-1/2	45-1/2	21-1/2	27	26	24	21	36	hp	1	lb	975	960	115
	mm	2108	953	1156	546	686	660	610	533	914	kw	.75	kg	442	300	113
D820	in	86	39	47	23-1/2	30	26	24	24	36	hp	1	lb	1335	1200	115
	mm	2184	991	1194	597	762	660	610	610	914	kw	.75	kg	606	1200	113
D825	in	76	35-1/2	40-1/2	29-1/4	33	32	30	18	42	hp	1-1/2	lb	1765	1450	115
D023	mm	1930	902	1029	743	838	813	762	457	1067	kw	1.12	kg	801	1430	113
Dogo	in	79	37	42	30-3/4	36	32	30	18	42	hp	1-1/2	lb	2055	1000	115
D830	mm	2007	940	1067	781	914	813	762	457	1067	kw	1.12	kg	392	1680	115
D832	in	81	38	43	31-3/4	38	32	30	20	44	hp	1-1/2	lb	2450	1900	115
D03Z	mm	2057	965	1092	806	965	813	762	508	1118	kw	1.12	kg	1111	1300	115
D835	in	83	39	44	32-1/2	40	38	36	22	48	hp	2	lb	2815	2150	1115
	mm	2108	991	1118	826	1016	965	914	559	1219	kw	1.49	kg	1277		
D837	in	85	40	45	33-1/4	42	38	36	24	48	hp	2	lb	3190	2450	
D037	mm	2159	1016	1143	845	1067	965	914	610	1219	kw	1.49	kg	1447	2430	
D843	in	87	41	46	34-1/4	44	38	36	23	50	hp	2	lb	3810	2800	115
	mm	2210	1041	1168	870	1118	965	914	584	1270	kw	1.49	kg	1728		
D845	in	90	42	48	35-1/4	46	44	42	28	54	hp	3	lb	4255	3000	115
	mm	2286	1067	1219	895	1168	1118	1067	711	1372	kw	2.24	kg	1930	-	
D850	in	92	43	49	36-1/4	48	44	42	30	54	hp	3	lb	4835	3370	230
	mm	2337	1092	1245	921	1219	1118	1067	762	1372	kw	2.24	kg	2220	3370	230
D855	in	95	44-1/2	50-1/2	37-1/2	51	51	48	33	60	hp	3	lb	5920	3630	230
D033	mm	2413	1130	1283	952	1295	1295	1219	828	1524	kw	2.24	kg	2685	3030	200
D860	in	98	46	52	39	54	51	48	36	60	hp	5	lb	6915	4040	2320
D000	mm	2489	1168	1321	991	1372	1295	1219	914	1524	kw	3.73	kg	3137	4040	2320
	in	100	47	53	39-3/4	56	51	48	38	62	hp	5	lb	7480		
D865	mm	2540	1194	1346	1010	1422	1295	1219	965	1575	kw	3.73	kg	3393	4300	230
	in	104	49	55	41-3/4	60	57	54	42	66	hp	5	lb	8640		230
D870	mm	2642	1245	1397	1060	1542	1448	1372	1067	1676	kw	3.73	kg	3919	4550	
	in	107	50-1/2	56-1/2	42-3/4	62	63	60	45	72	hp	5	lb	10435		230
D875	mm	2718	1283	1435	1086	1600	1600	1524	1143	1829	kw	3.73	kg	4733	5355	
D880	in	110	52	58	44-1/4	66	63	60	48	72	hp	5	lb	12825	6000	230
D000	mm	2794	1321	1473	1124	1676	1600	1524	1219	1829	kw	3.73	kg	5817	0000	230

Accessories



Magnet Load Monitor - series fs

FEATURES

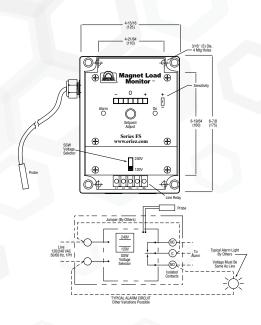
- Automatic monitoring optimizes system performance on most suspended electromagnets
- · Electronic zeroing capability, easy installation and set-up
- · Adjustable set-point, customize to unique applications
- Microprocessor control designed exclusively by Eriez
- NEMA 4X control panel
- LED display
- 25 ft. sensor cable with mounting plate standard
- · For suspended electromagnets only

Protect the integrity of your magnetic separation system by monitoring ferrous loading on electromagnets.

The Series FS Magnet Load Monitor patrols the magnetic field for accumulation of ferrous contamination. As ferrous material accumulates on a manual-cleaning suspended electromagnet face, it shunts the magnet field, reduces separation efficiency and could plow good product off the conveyor belt.

The Magnet Load Monitor senses ferrous material build-up and alerts the operator when accumulations reach an operatorpredetermined level. The magnet can then be cleaned to improve separation performance.





DC Power Supplies

FEATURES

- Normal convection cooled
- Full wave bridge circuit with avalanche characteristics
- Fused AC switch







WORLD AUTHORITY IN SEPARATION TECHNOLOGIES

HEADQUARTERS

2200 Asbury Road • Erie, PA 16506-1402 U.S.A. 1-814-835-6000 • eriez@eriez.com www.eriez.com



AUSTRALIA

Epping, Victoria +61 3 8401 7400



BRAZIL

Belo Horizonte, Minas Gerais 55 31 3281 9108



CANADA

Delta, British Columbia +1 604-952-2300



CHILE

Las Condes, Santiago 56 2 29523400



CHINA

Qinhuangdao and Tianjin 86-22-8390-4608



GERMANY

Recklinghausen +49 (0)160 94179313



INDIA

Athipet, Chennai 91-044-2652-5000



JAPAN

Urayasu, Chiba +81-47-354-6381



MEXICO

Querétaro, Tlalnepantla 52 555 321 9800



PERÚ

Surco, Lima 51 1 719 4150



SOUTH AFRICA

Boksburg, Gauteng 27-011-444-9160



UNITED KINGDOM Bedwas, Caerphilly

44-29-2086-8501



UNITED STATES

Erie, Pennsylvania 1-814-835-6000





